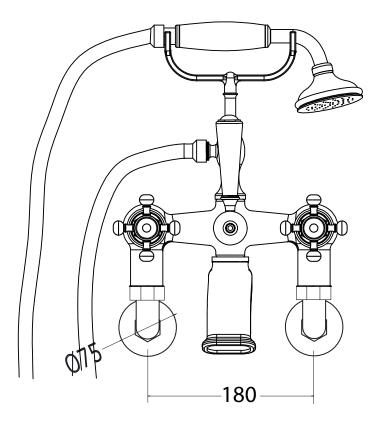
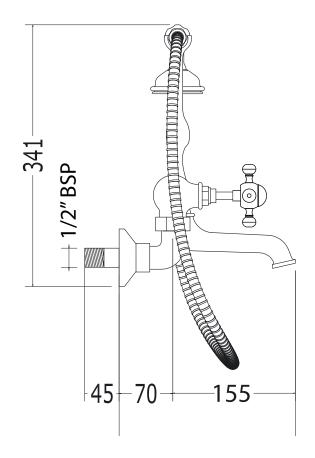


Classical Brassware Collection

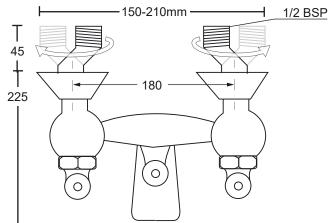
Westminster

1/2" bath shower mixer wall mounted, complete with shower kit





Note: The rear inlets to this Wall mounted BSM model are adjustable to accomodate pipe centres 210-150mm



We recommend that all products are purchased with the assistance of a specialist bathroom retailer and always installed by an experienced installer who is a member of a recognized association. All sizes quoted are nominal: items may vary by plus minus 2% against the figures quoted. When planning installations where dimensions are critical, it is essential that the space allowed for individual items is physically checked. Imperial Bathrooms cannot be held liable for any costs associated with item not fitting in any given area. The contents of this statement are based on information correct at the time of publication. We reserve the right to make alterations and changes in product characteristics, fixing, packaging, operation etc. at any time without notice.

For further information on fitting guidelines, Terms and Conditions and Warrantee details, please refer to the back of the 2022 Design Guide or contact Imperial's Customer Service Team on 0870 60 61 62 3 or sales@imperial-bathrooms.co.uk

"Copyright © The Imperial Bathroom Company Limited 2015. All rights reserved"