

#### **SHOWER TIME**

JT SHOWER TRAY COLLECTION

#### SHOWER TIME

## STYLE, QUALITY & INNOVATION





I am delighted to present the 10th edition of the JT Collection with the latest, and our strongest, range of award-winning shower trays.

The latest product to join the range is Evolved™ by JT, which we are very proud of. We took our time to develop this stunning next generation product and the reaction has been fantastic with the range already winning a Designer Kitchen and Bathroom award for Product Innovation.

Our extensive selection of shower trays are all manufactured in the UK from our factory in Leeds, West Yorkshire. We have been designing, innovating and producing trays for nearly 30 years, cementing our position as the UK's number one shower tray manufacturer.

We pride ourselves on having a tray to suit almost any size and shape required, enhanced by our **JT**Softstone<sup>™</sup> product, which is available with a bespoke service so it can fit any bathroom, however challenging!

All our trays are available with the **JT**Anti-Slip™ application as an add-on, as well as offering a range of solutions, such as the  $\mathbf{JT}$ Flexi-Fix $^{\mathsf{T}}$ .

We are thrilled with our current line-up of **JT** products and our support teams will be happy to answer any questions you may have with your installation.

Paul Crossley Managing Director

















### EVOLVED

- Award Winning
- A uniquely designed 25mm shower tray
- Available in square, rectangle and quadrant
- 17 sizes available with additional sizes throughout 2017
- ABS capped acrylic stone resin, double skinned for extra strength
- Available in five stunning colours plus gloss and matt white
- Installs flat-to-floor or on legs with an Evolved™ by JT Riser Kit option
- Easy fit legs for quick installation
- Wirquin manufactured waste with a five year guarantee
- **JT** 25 year guarantee on the tray
- **JT**Anti-Slip™ option available







#### A COLOURFUL PRODUCTION

Evolved $^{\text{\tiny{M}}}$  by  $\mathbf{JT}$  is available in five stunning colours, in addition to gloss and matt white, chosen to inspire the look of a wetroom for a modern bathroom feel.

Malbec Red	Pastel Blue
Mistral Grey	Sage Green
Matt/Gloss White	Astro Black

# NO TIME **WASTED...**Presented By **WIRQUIN**

- At 40mm deep, the waste will remove 27L/min and is the shallowest on the market
- Total depth of tray and waste is only 72mm
- Easy top access to simplify cleaning
- Features unique silicone membrane to stop any pipe odours
- Manufactured by Wirquin a leading global manufacturer of wastes
- Guaranteed for five years








## **JTSOFTSTONE**™ Aqua cushion flooring

A tray like nothing else, the  $\mathbf{JT}$ Softstone<sup> $\mathbb{M}$ </sup> Aqua Cushion Floor surprises the senses with a soft touch and features a unique ergonomic, non-slip surface.

This unique slate-effect product is available in three colours: black, white and cream, and in a range of set sizes, plus a bespoke service option to create your perfect showering area.

# **JT**SOFTSTONE<sup>™</sup> Aqua cushion flooring

- 13 set sizes
- Non-slip ergonomic surface (UNE-EN Class 2) and anti-bacterial
- Recyclable
- · Award winning
- Full installation equipment included and installation video available at just-trays.com
- Colour matched grill (available at an additional cost)
- 25 year guarantee
- Bespoke solution available











#### **JT**Softstone™ Bespoke Service

Have an unusual space? Worry not - our team can create your perfect showering area with our Bespoke Service. Our easy to use order form, personal CAD diagram service and technical guidance makes almost every possibility achievable.





## LINE UP, LINE UP

- 48 size options available in square, rectangle, quadrant and offset quadrant
- Available in five stunning colours plus gloss and matt white
- Installs flat to floor or on legs with a **JT**Fusion™ riser kit
- Easy fit legs for quicker installation
- Includes JT90mm Waste<sup>™</sup>
- Available with 13mm tiling upstands
- 25 year guarantee
- **JT**Anti-Slip™ available







#### **JT**MERLIN™

It's a kind of magic



The JTMerlin™ is the original easy plumb, easy access shower tray. An installers dream, the product is made from ABS capped acrylic stone resin and features adjustable feet hidden behind removable panels.

JTMerlin™ is ideal for awkward, new installations and existing tray replacements. The integrated upstand option is simply recessed into the wall allowing tiles to overlap for a watertight installation.



- 39 size options
- Integrated 13mm tiling upstand option available
- Supplied with leg set and easy-to-fit loose panels with unique fastening system
- 50mm waste outlet
- 25 year guarantee
- **JT**Anti-Slip<sup>™</sup> available











## **JT**ULTRACAST™ A simple yet graceful ABS capped acrylic stone resin design, the JTUltracast™ is available in a flat top or tiling upstand tray. The integrated upstand option is simply recessed into the wall allowing tiles to overlap for a watertight installation. Ideal for awkward and new installations, as well as existing shower tray replacements.

## A STANDING OVATION



- · Available in square, rectangle, quadrant and offset quadrant
- 39 size options
- Integrated 13mm tiling upstand option available
- 50mm waste outlet
- 25 year guarantee
- **JT**Anti-Slip™ available



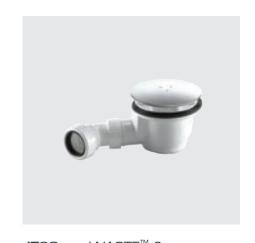


## TIME TO ACCESSORISE



**JT**FLOW<sup>™</sup> Complex plumbing simplified

38 litres of water a minute can be carried away due to the innovative design of this 50mm waste. The **JT**Flow™, which is made from recycled materials, conforms to BS EN 274-1:2002 and features an easily removable dome for cleaning.



JT90mm WASTE™ & CONCEALED WASTE Rapid water dispersal

A 90mm rapid waste outlet that allows 48 litres of water to be carried away each minute. Its sleek lines perfectly complement the JTFusion™ range. Made from recycled material, the product conforms to BS EN 274-1:2002 and features an easily removable cap.



JTVERTICAL 90mm WASTE™ Intelligent water removal

A 90mm vertical waste designed to help assist the water dispersal where the fall for the waste pipe cannot be achieved. Conforms to BS EN 274-1:2002, the product is made from recycled plastic and carries away 48 litres of water a minute. Also features an easily removable dome for cleaning.



JTFLOW™ FLEXI-HOSE Simple, quick and straight forward

This truly flexible solution is designed to make installation easier – music to the ears of your plumber! The Flexi-Hose eliminates the need for complex plumbing, untidy pipe work and elbow joints.



JTFLEXI-FIX<sup>™</sup>
Flexible water-proofing solutions

The patented JTFlexi-Fix™ is the perfect solution should a flat top tray be the only option. Complete with all the added benefits of a tiling upstand, the easy-application tape is self-adhesive, wraps around corners in on-piece and creates a watertight seal that accommodates vertical movement of at least 15mm. Available in 3.2 metre lengths.



**JT**ANTI-SLIP<sup>™</sup>
The safe option

Exclusively available to **JT**, this colourless, independently tested and approved to Class C application, can be applied to any existing shower tray or bath to create a non-slip surface, whilst retaining a premium look. Covers 1.2m<sup>2</sup>.

# **DON'T** BREAK A LEG



- Factory applied treatment to aid the prevention of slips and falls
- Class C slip rating the highest level of approval for domestic use
- Also available in kit form for retro fitting to showers and baths (2 year guarantee)
- Conforms to BS7976-2 2002
- Complete with 3 year guarantee



#### $\mathbf{JT}$ ANTI-SLIP $^{\mathsf{TM}}$

#### The safe option

A colourless application, exclusively available to **JT**, which can be ordered factory applied or in a kit and applied to any existing shower tray or bath to create a non-slip surface whilst retaining a premium look. Class C, independently tested solution.

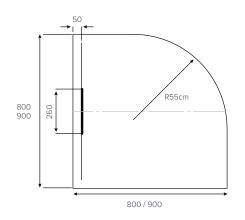








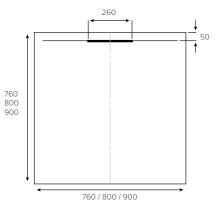
- · Award Winning
- 3 installation options recessed, flat to floor or on legs
- A uniquely designed 25mm high tray
- Available in square, rectangle and quadrant
- 17 sizes available with additional sizes throughout 2017
- · ABS capped acrylic stone resin, double skinned for extra strength
- Available in five exclusive colours plus gloss and matt white
- Installs flat to floor or on legs with an Evolved™ by JT riser kit option available
- · Easy fit legs for quick installation
- Wirquin manufactured waste with a five year guarantee
- JT 25 year guarantee on the tray
- **JT**Anti-Slip™ option available



#### **EVOLVED** Quadrant

800x800mm 900x900mm

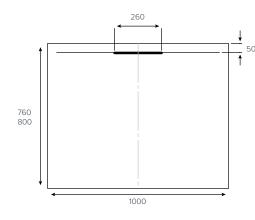




#### **EVOLVED**<sup>™</sup> Square

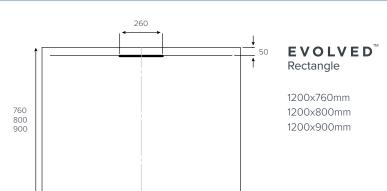
760x760mm 800x800mm

900x900mm

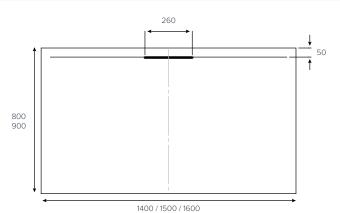


#### **EVOLVED** Rectangle

1000x760mm 1000x800mm



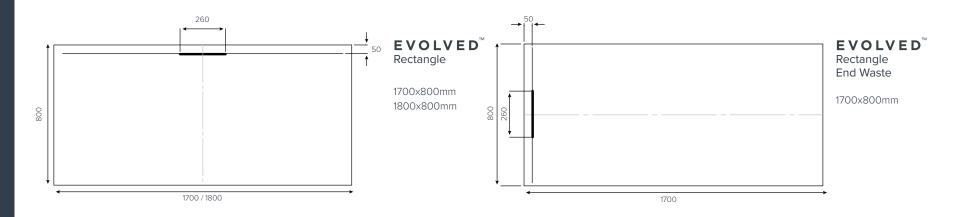
1200

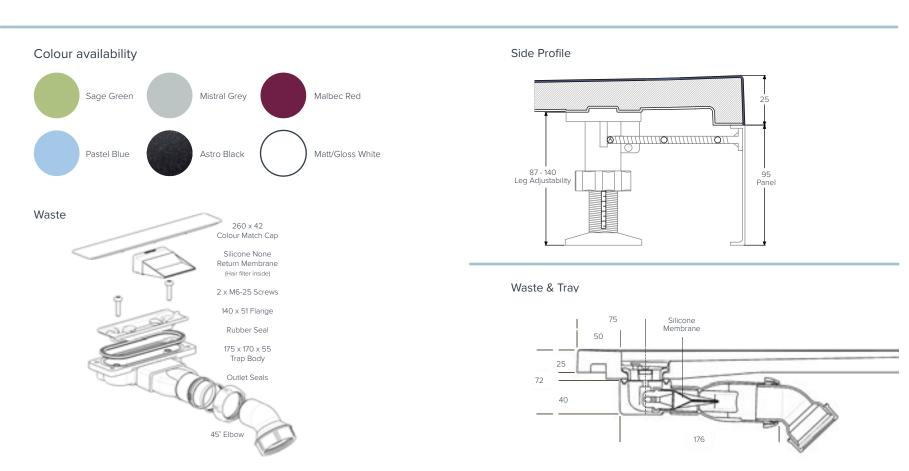


#### EVOLVED™ Rectangle

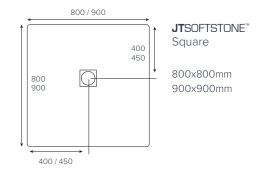
1400x800mm 1400x900mm 1500x800mm

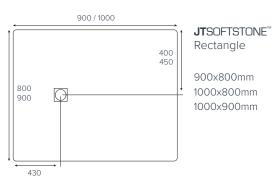
1600x800mm

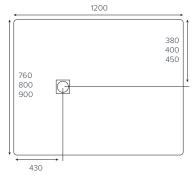




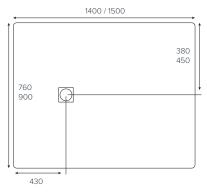
- 13 set sizes
- · Non-slip ergonomic surface (UNE-EN Class 2)
- Recyclable
- Award winning
- Anti-bacterial
- A bespoke service to create your ultimate showering statement
- Full installation equipment included and installation video available at just-trays.com
- · Colour matched grill (available at an additional cost)
- 25 year guarantee
- 30mm high, 15mm fall to waste




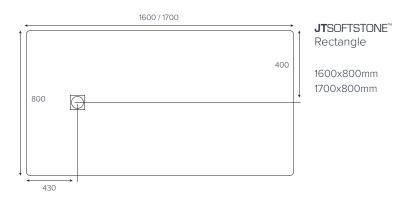














Rectangle

2050x1000mm


Our unique bespoke service enables you to tailor your **JT**Softstone™ to perfectly fit the contours of your showering space. If you are looking to install a shower floor into an awkward or unusual space, or would like a non-standard size, this is the perfect solution.

The service is available in all three colour options and can accommodate any complex dimensions to a maximum size of 2050mm x 1000mm ensuring all practical and design considerations are catered for.

- Three size and price bands
- Individual CAD diagrams provided
- Free technical support and advice

Size bands

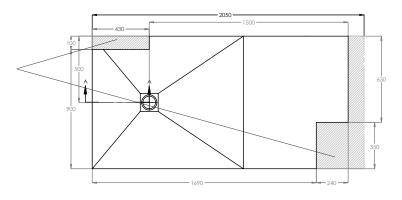
- A. 1200x900mm
- B. 1600x800mm
- C. 2050x1000mm




#### **JT**SOFTSTONE™

Bespoke example

Cross-hatched areas indicate the areas of standard size that will be cut off to create your required bespoke size.






#### JTSOFTSTONE™ Installation kit contents

- JT90mm Waste<sup>™</sup> trap
- JTFLEXI-FIX™
- · Bedding Adhesive
- Sealant
- Colour matched silicone
- · Chrome grill (colour matched grill available at an additional cost)

#### JTSOFTSTONE™ Colour availability

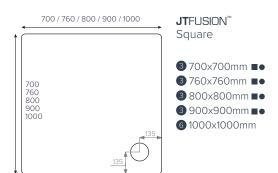


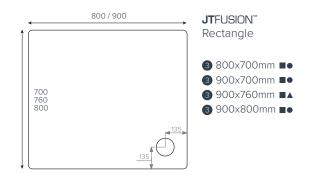






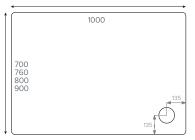
- · Available with a concealed waste option
- 48 size options available in square, rectangle, quadrant and offset quadrant
- Installs flat to floor or on legs with a JTFusion™ riser kit (available as an optional extra)
- Includes JT90mm Waste<sup>™</sup>
- · Available with upstands
- **JT**Anti-Slip™ available
- 25 year guarantee





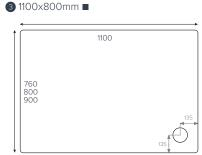


3 1000x700mm ■ ● 3 1000x800mm ■ ● 3 1000x760mm ■ ●



#### **JT**FUSION™ Rectangle

**3** 1100x760mm **3** 1100x900mm




#### **JT**FUSION™ Rectangle

**3** 1200x700mm **3** 1200x800mm **■●▲ 6** 1300x800mm

3 1200x760mm ■● 3 1200x900mm ■●





#### **JT**FUSION™ Rectangle

**6** 1400x700mm

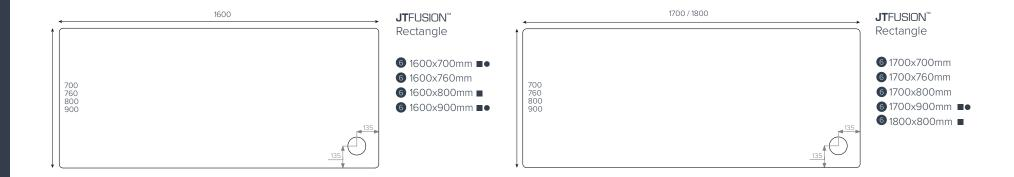
- **6** 1400x800mm ■●▲
- **6** 1400x900mm ■●

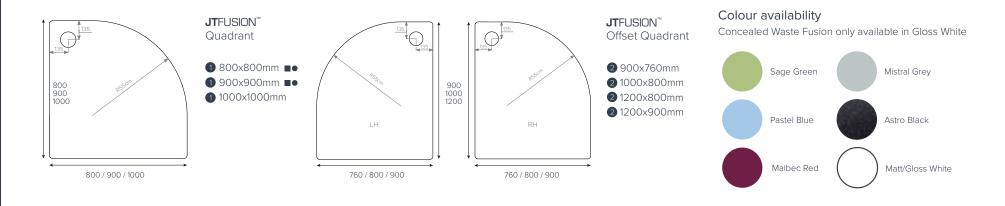


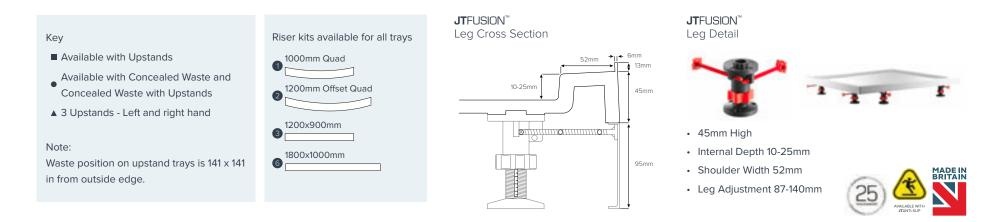
#### **JT**FUSION™

Rectangle


- **6** 1500x700mm **■**●
- **6** 1500x760mm ■
- **6** 1500x800mm ■
- **6** 1500×900mm ■●



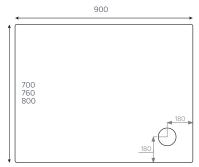





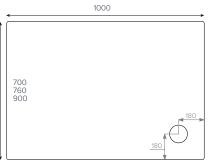
- · Available in square, rectangle, quadrant and offset quadrant
- 39 size options
- Integrated 13mm tiling upstand option available
- 50mm waste outlet
- Supplied with leg set and easy-to-fit loose panels with unique fastening system
- **JT**Anti-Slip™ available
- 25 year guarantee







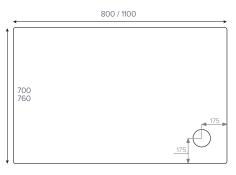






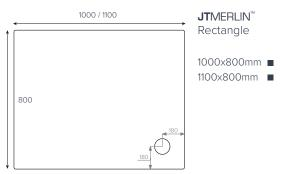
1000x700mm 1000x760mm ■

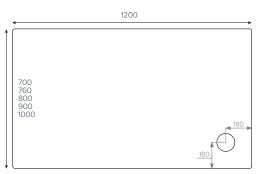




#### **JT**MERLIN™ Rectangle

800x700mm 1100x700mm 1100x760mm



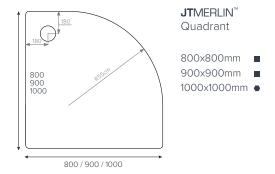


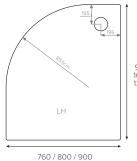
#### **JT**MERLIN™ Rectangle

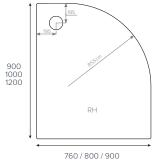
1200x700mm 1200x760mm 1200x800mm 1200x900mm 1200x1000mm



## JTMERLIN™ Rectangle 1400x800mm 1400x900mm 1500x760mm 1600x800mm 1700x700mm







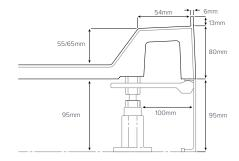
#### **JT**MERLIN<sup>™</sup> Offset Quadrant

900x760mm 900x800mm 1000x800mm 1200x800mm 1200x900mm

#### Key

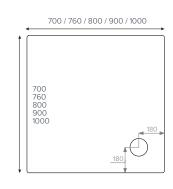
- Available with Upstands
- Upstands Only

We recommend these trays are installed with a  $\mathbf{JT}$ Flow<sup>TM</sup> 50mm waste





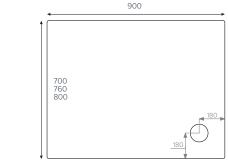
- · Available in square, rectangle, quadrant and offset quadrant
- 39 size options
- Integrated 13mm tiling upstand option available
- 50mm waste outlet
- JTAnti-Slip™ available
- 25 year guarantee



Square

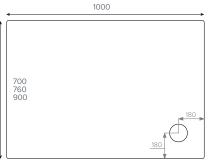






**JT**ULTRACAST™ Rectangle

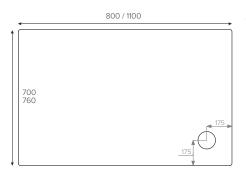
900x700mm 900x760mm ■ 900x800mm



#### **JT**ULTRACAST™ Rectangle

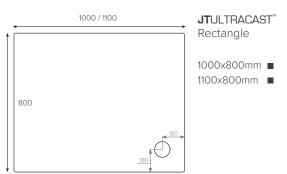
1000x700mm 1000x760mm ■

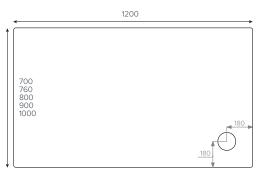




#### **JT**ULTRACAST™ Rectangle

800x700mm 1100x700mm 1100x760mm

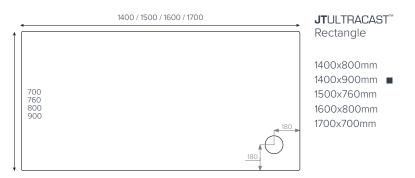


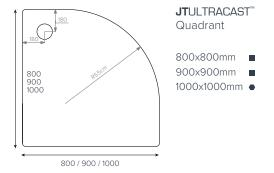


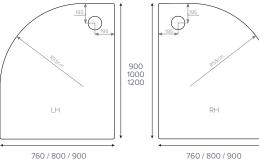
#### **JT**ULTRACAST™ Rectangle

1200x700mm ■ 1200x760mm 1200x800mm 1200x900mm

1200x1000mm



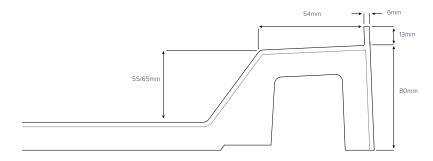




## JTULTRACAST Offset Quadrant 900x760mm 900x800mm 1000x800mm 1200x800mm 1200x900mm

#### KeyAvailable with UpstandsUpstands only

We recommend these trays are installed with a JTFlow™ 50mm waste

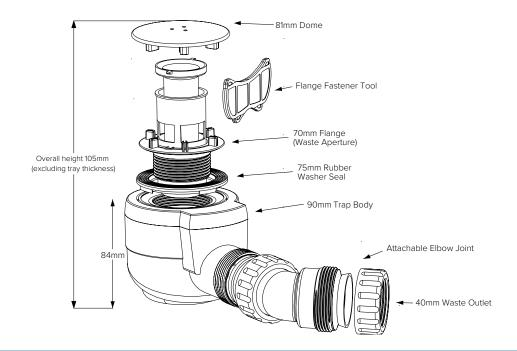




#### JTFLOW<sup>™</sup> 50mm WASTE

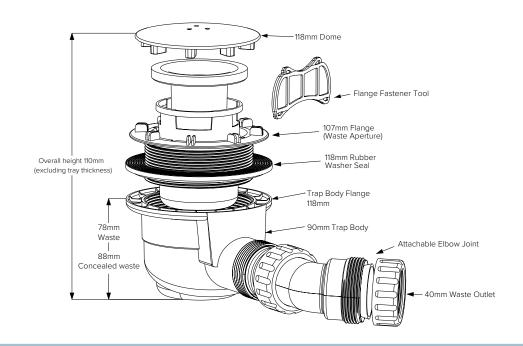
#### Complex plumbing simplified

The effcient design of the 50mm waste allows 38 litres of water a minute to be carried away. Conforms to BS EN 274-1:2002 and features an easily removable dome for cleaning. Made from recycled materials.



#### JT90mm WASTE™ & CONCEALED WASTE Rapid water dispersal

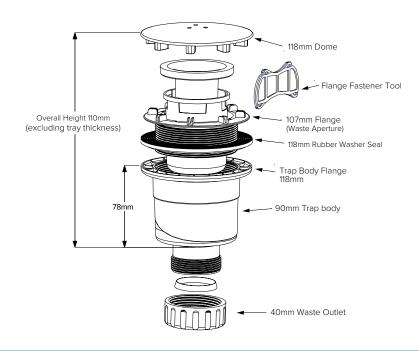
A 90mm rapid waste outlet that allows 48 litres of water to be carried away each minute. Its sleek lines perfectly complement the JTFusion™ range. Made from recycled materials. Conforms to BS EN 274-1:2002 and features an easily removable dome for cleaning.



#### JTVERTICAL™ 90mm WASTE

#### Intelligent water removal

A 90mm vertical waste designed to help assist the water dispersal where the fall for the waste pipe cannot be achieved. Conforms to BS EN 274-1:2002, is made from recycled plastic, carries away 48 litres of water a minute and features an easily removable dome for cleaning.



#### **JT**FLEXI-FIX<sup>™</sup>

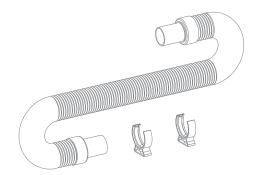
#### Flexible water-proofing solutions


The patented JTFlexi-Fix™ is the perfect solution should a flat top tray be the only option. Complete with all the added benefits of a tiling upstand, the easy-application tape is self-adhesive, wraps around corners in one piece and creates a watertight seal that accommodates vertical movement of at least 15mm. Available in 3.2 metre lengths.

#### **JT**FLOW<sup>™</sup> FLEXI-HOSE

#### Simple, quick and straight forward

This truly flexible solution is designed to make installation easier. The Flexi-Hose eliminates the need for complex plumbing, untidy pipe work and elbow joints.







Just Trays Ltd. Whitehall Ind. Est. Ashfield Way, Farnley, Leeds, LS12 5JB +44 (0)113 201 5090 | www.just-trays.com