The Design Studio |Creative Industries Centre Wolverhampton Science Park | WV10 9TG

Notes

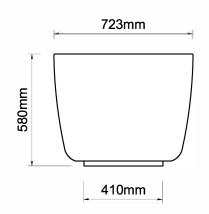
W

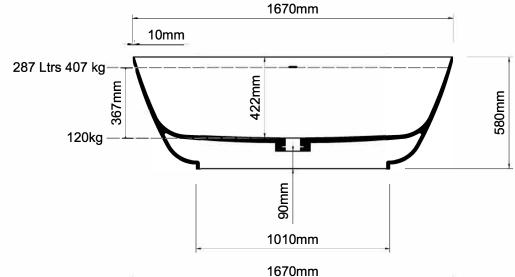
Taps, accessories and assembly parts are not included and must be purchased separately.

Important

All dimensions listed are nominal.

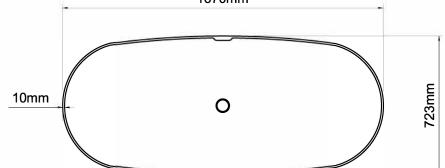
Being cast products they are
subject to a size variance of +/- 2% tolerances.





Bath weight: 120 kilos approx

Dimensions L 1670 x W 723 x H 580



 $Do \ not \ scale \ from \ this \ drawing, \ only \ dimensions \ given \ should \ be \ used. \ For \ illustrative \ purposes \ only, \ not \ for \ manufacture$

| Luxury Bathroom Solutions |
|---------------------------|
|---------------------------|

| REV | DATE | DESCRIPTION | DRAWN | CHECKED |
|-----|----------------------|---|-------|---------|
| 0 | 26.04.17 | DRAWING CREATED | CADS | CADS |
| ٨ | 24.56.17 | INTERNAL BASEOVERFLOWDETAILSADDED BATH HEIGHT REDUCEDTO 580mm | CADS | CADS |
| | 19.10.17 | NAME CHANGED TO IONIC 1680, OVERALL DIMS ADJUSTED. EXTERNAL OVERLOWREPLACEDWITH | CADS | CADS |
| | 14.11.17 09.11.17 | BATH WEIGHT ADDED WATER LEVELS AMENDED NAME CHANGED TO ITHICA 1880 "OVERFLOW WHERE REQUIRED" NOTE REMOVED | CADS | CADS |
| В | 14,11.17 | NAMECHANGED TO ITHICA 1870. BATH LENGTH REDUCEDTO 1670mm. WIDTHREDUCEDTO 723mm. | CADS | CADS |

| DHAWING TITL | |
|--------------|-----|
| Ithica | 167 |

| :20 | A4 | 26/04/17 | CADS |
|------|-------|----------|-------|
| CALE | PAPER | DATE | DRAWN |
| | | | |
| | | | |

1690FS-01-10R

Inspired by nature

DR Ashton & Bentley 2008-2014

CADS

- B