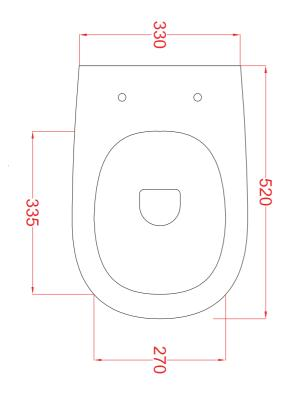
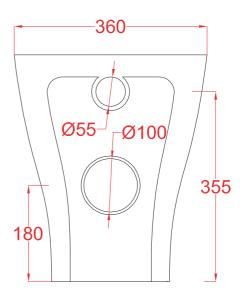


## **TEN**

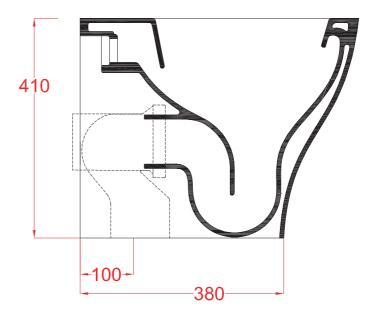
back to wall WC 36\*52\*41

WEIGHT: KG 29









N.B. Indicated size could have a variation of abaut 0,6% due to usure of the moulds or the variations of the materials' technical characteristics used in the mixture.