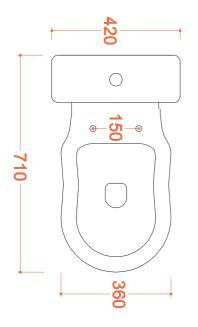
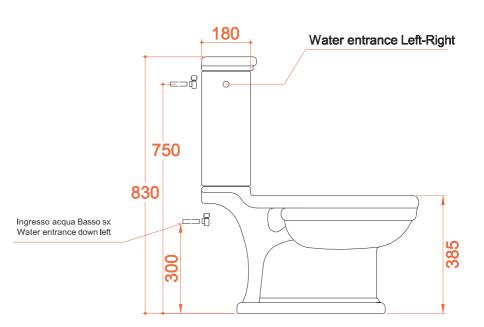
ARTCERAM

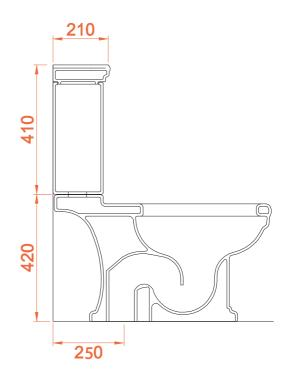
HERMITAGE

Close coupled WC 71*36*38.5

WEIGHT: KG 22 + 14







N.B. Indicated size could have a variation of abaut 0,6% due to usure of the moulds or the variations of the materials' technical characteristics used in the mixture.

the artceram

Luxury Bathroom Solutions