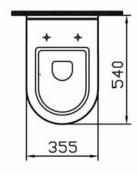


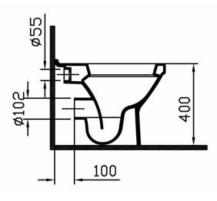
S50

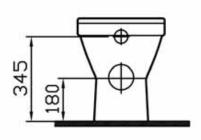
Description: Back to Wall WC Weight (kg): 23 Material: Vitreous China



Technical Drawing







we reserve the right to make technical modifications and alter colours without prior notice

Luxury Bathroom Solutions